BUDGET HIGH QUALITY This and this... is how you can achieve it!

One-Man Assembly System

CUT AND JOIN HEAD RAIL

Trimmed to size required on site

WHEN NECCESSARY

CUT PARTITION PANEL
THIS END WALL CHANNEL

CUT THE

SECTION TO SUIT

In order to complete installation of PACKS 8, 9 & 10 you will also require PACKS 15, 16, 18 & 29 see typical installation below.



ACK 27

Top &
Bottom
Fixings
Post and
Brackets
included a
One Kit For Post & Channels only see Pack 26

Size: 2000 x 1800mm Door 1050mm x 1800mm Partition 2000 x 1800mm



Typical Installation and How To Order 13 9 8

In a Box, Off the Shelf, One-Size-Fits-All Washrooms!

Budget Quality Washrooms ordered as cubicles only.

Budget Washrooms can be ordered to include Cubicles, Wall Duct Access Panel System, and Vanity Units, available as mix or match, Colours: grey, white or magnolia. In addition Door Pack 2 is available in red, vellow and blue.



panel system and vanity unit.

A range of quality, colourful and competitively priced Washrooms,

Pack 3 Partition and Pilasters packed and supplied as one colour.

Pack 2 Door, packed and supplied as one colour facilitating alternate

Budget Washrooms are supplied only to the style, sizes and colours

The 'one-size-fits-all' Doors and Partitions meet most size and

lation requirements wiithin the design limitations.

or matching colour schemes. Also available in addition to the standard

throughout or 'mix and match' as required including wall panel system.

available in a standard colour range, grey, white, or magnolia

colour range for Pack 2 Door only, red, yellow and blue.

indicated within this brochure.

grey

white

magnolia Standard Door Pack 2 and Partition Pack 3 are available in grey, white and magnolia.

Additional Colours

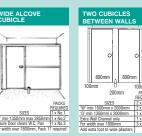












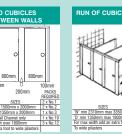
One-Size-Fits-All

in channels provided

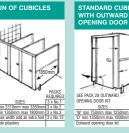
FIX ADJUSTABLE

LEGS SECURELY

All cut edges concealed



CUT EACH DOOR 60mm WIDER THAN THE DOOR GAP

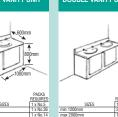


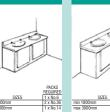


PACK UP AND LEVEL EACH

PARTITION TO SUIT.

- FIT SUPPORT LEG TO PILASTER FIRST





PACKS
REQUIRED
INSTALL WITH FRAME PACK 2 x No.36
1 x No.14 IF REQUIRED

Basin holes

Trim to size

Upstand

Factory

panel

edged ends

(do not trim)

PACKS REQUIRED INSTALL WITH FRAME PACK 3 x No.36 1 x No.14 IF REQUIRED

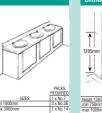
'T' section top joint

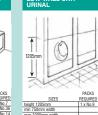
profile and clamps

Tops and upstands cut

site

to length on



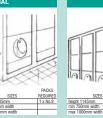


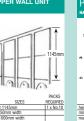
Floor to

frame height

2350mm plus

ceiling scribe





2

NO STUD

WORK

REQUIRED.

• EASY CLEAN,

MOISTURE

RESISTANT

PANELLING.

PVC EDGES

18mm

8



9

K 29

2 x PACK 1

2 x PACK 2

2 x PACK 3

10 x PACK 8

2 x PACK 9

14 x PACK 15

5 x PACK 16

5 x PACK 18

5 x PACK 29

This Installation Requires:

12 x PACK 10 Upper Wall Kit

Hardware

Partitions & Pilasters

Lower Wall Urinal Kit

Top Infill/Wall Scribe End Panel


Wall Panel Spacer

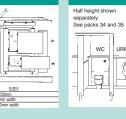
Lower Wall Kit

Doors

Skirting

Floor Track









There is Only One Cubicle Systems Ltd & Only One Choice for Cubicles

is what you can achieve...

Three Cubicles including Disabled fitted between walls with wide pilasters and additional support feet.

2

1



CUBICLE SYSTEMS LTD®



BUDGET

WASHROOMS

THE NEW GENERATION OF WASHROOMS





There is Only One Cubicle Systems Ltd & Only One Choice for Cubicles

Cubicle Systems Quality at an Affordable Price

Technical Information

Design

CI/SfB 07 | (22) | X | (U31)

Budget Low Cost, no-nonsense Cubicles, Vanity Units and Wall Panelling is ideal for the Installer who requires size flexibility and all the parts to do the job in one pack. All packs can be brought together to form a complete washroom

The One-Size-Fits-All Design

Maximum depth of cubicle 1850mm, maximum width 1200mm. Simply trim the partition panel to the depth required, trim the door to the width required. All cut edges fit into full length channels.

Application

FOR DRY AREAS ONLY. Off-the-shelf availability. Style and quality

Material Specification

All board and panels used in the manufacture of the Budget Range of cubicles are 18mm moisture resistant, high density chipboard core material bonded both sides with impact resistant melamine, all edges finished with PVC edging.

Furniture and Fittings

All cubicles are supplied with a full fitting and fixing pack and also include door lock, hinges, toilet roll holder, coat hook, support foot, and installation instructions. All items to complete the job "No Extras". All hardware available in chrome grey epoxy powder coated finish.

Colour Selection

Budget Ranges are available only with the colours illustrated in the brochure.

Installation

Budget cubicles are supplied only to the sizes illustrated in this brochure. The 'One-Size-Fits-All' doors and partitions meet most size installation requirements within the design limitations.

Technical Support

Cubicle Systems Technical Service is available on a national basis. For assistance, contact our Technical Staff Hot Line 01425 615585

5 YEAR WARRANTY

The Budget Range of Washrooms is covered by Cubicle Systems Ltd 5 Year Product Guarantee.

Note: Warranty applies only if installation is carried out by a competent and qualified tradesman, and is carried out in accordance with Cubicle Systems Ltd installation instruction procedure.

We reserve the right to change specification without notice.

Colours shown are as true an indication as the printing process will allow.

BUDGET EASY ORDER FORM

minimum or maximum widus and dep	puris. The maximum size of each pack is	indicated at the bottom of the made pag	J03.
, , , , ,	one our HelpLine on 01425 615585. We	e are here to help!	
Photocopy this page and fax or ema	ail it to us for a price by return.		
Quant	ity Required	Quantity Required	Quantity Require
PACK 1 Standard Hardware Pack	PACK 9 Lower Wall Urinal Kit	PACK 17 Disabled Cubicle	
PACK 2 Standard Door Kit	PACK 10 Upper Wall Kit	PACK 18 Skirting	
PACK 3 Standard Partition Kit	PACK 11 Long Head Rail Kit	PACK 19 Wall Pilaster Fixin	g Channel Only
PACK 4 Boxed 1000mm Vanity Unit Kit	PACK 12 Universal Leg Kit	PACK 25 Wall Pilaster & Wa	Il Channel Fixing Kit
PACK 5 1M Vanity Top Only	PACK 13 Disabled Cubicle Hardware	PACK 27 Support Post	
PACK 6 2M Vanity Top Only	PACK 14 Vanity End Panel Kit	PACK 28 Outward Opening	Door Kit
PACK 7 3M Vanity Top Only	PACK 15 Wall Panel Spacer Kit	PACK 29 Floor Track	
PACK 8 Lower Wall W.C. Kit	PACK 16 Top Infill/Wall Scribe & End	d Panel PACK 34 Half Height Fram	e Assembly WC
ENQUIRY FROM:		PACK 35 Half Height Fram	e Assembly Urinal
Company Name:			
Address:			
		Post Code:	
Contact Name:	Phone Number:		
Fax Number:	Emai	il:	

To order, enter the number of packs you require in the relevant box. Each pack is supplied complete and will do the job. Panels can be cut to fit

CUBICLE SYSTEMS LTD® TOILET CUBICLES & WASHROOM FACILITIES

Nova Business Units, Gore Road Industrial Estate, New Milton, Hampshire BH25 6RP

Tel: 01425 615585 Fax: 01425 628144

email: sales@cubiclesystems.co.uk www.cubiclesystems.co.uk

Cubicle Systems Quality at an Affordable Price